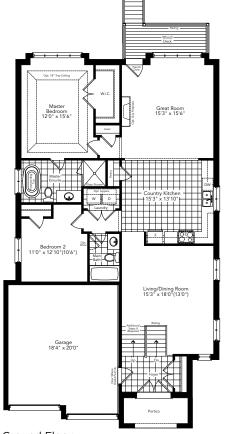
The Current

Elevation A 1568 sq.ft. – Optional Ground Floor Plan 1558 sq.ft. / Optional Finished Basement 2156 sq.ft. Elevation B 1572 sq.ft. – Optional Ground Floor Plan 1561 sq.ft. / Optional Finished Basement 2160 sq.ft.



Ground Floor Elevation A



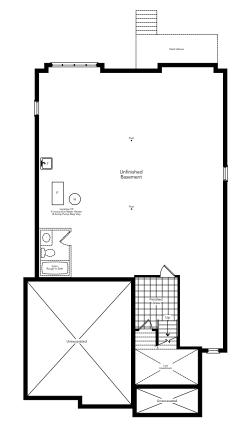
Partial Ground Floor Elevation B



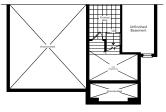
Partial Optional Ground Floor Elevation A



Partial Optional Ground Floor Elevation B



Basement Elevation A

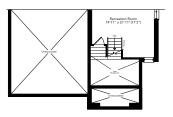


Partial Basement Elevation B



Belle

Partial Optional Finished Basement Elevation A



Partial Optional Finished Basement Elevation B