The Keel

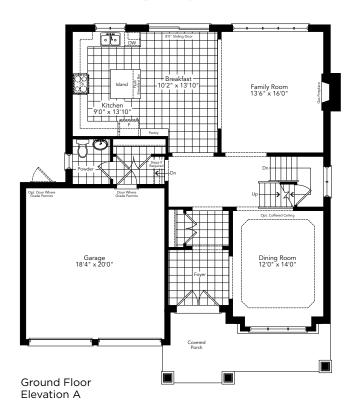


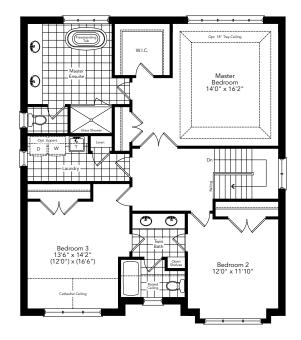
Partial Ground Floor For Optional Second

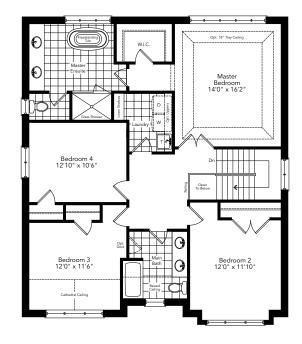
Floor Plan Elevation A & B

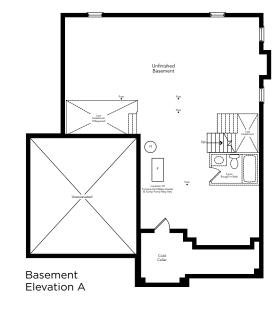
Elevation A 2539 sq.ft. – Optional 4 Bedroom Plan 2527 sq.ft.

Elevation B 2556 sq.ft. – Optional 4 Bedroom Plan 2544 sq.ft.









Partial Basement Elevation B



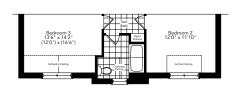




Partial Second Floor
Optional 4 Bedroom Plan
Elevation B



Partial Ground Floor Elevation B



Partial Second Floor Elevation B

