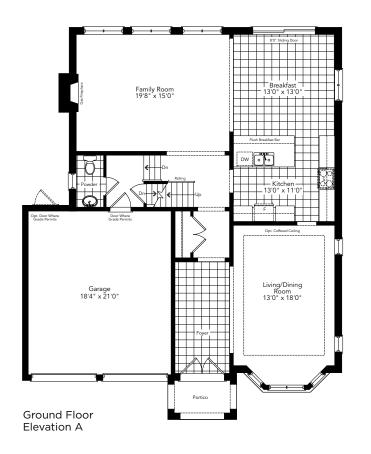
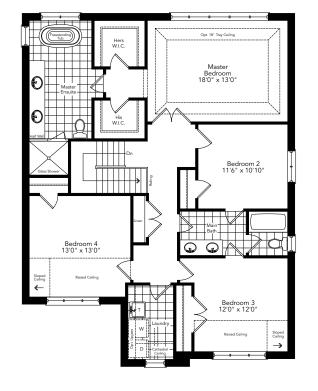
The Starboard

Elevation A 2789 sq.ft. Elevation B 2736 sq.ft.

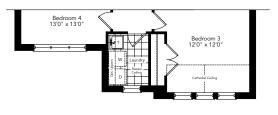




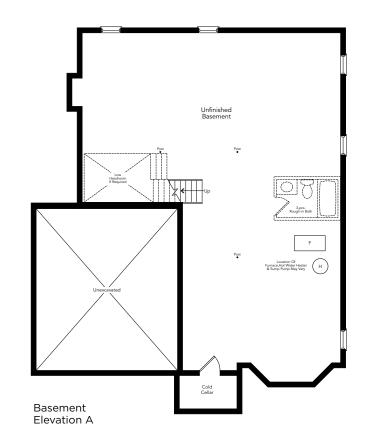
Partial Ground Floor Elevation B

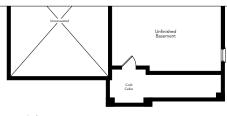


Second Floor Elevation A



Partial Second Floor Elevation B





Partial Basement Elevation B



Prices and specifications are subject to change without notice. E.&O.E. Tile patterns may vary. Window size and location may vary. Approx. location of furnace and water tank. Actual usable floor space may vary from the stated floor area. All stated dimensions are approximate. Materials, suppliers and upgrades may vary by builder. All renderings are artists' concept.